



This guide covers accessing and using the Shield application. The application is used to Access the Rail Corridor Rules.

Version: 1.7

Date: 24th April 2024

### Contents

Registration & Sign In	3
Introduction	3
Mobile Device Initial Connection	3
Browser Types & OS versions	3
Apple & Android Download	3
Web Link	3
Sign Up	3
Verification	3
Roles	4
Sign In	4
Navigation and application Icons & Elements	5
Web App versus Mobile App	5
Apple iOS Versus Android	5
Teams	5
Zoom Enlarge Images	5
Text to Audio	5
Screen Icons & Elements	6
Managing Alerts	7
Alerts at a glance	7
Accessing the details	7
Mark as Understood	7
Ask for more info and refer to Manager	7
Using the app to find and review Rules	8
Framework	8
Searching	8
Pinning	8
Managing Account, Roles, and Locations	g
Manage your Account	g
Update Name	g
Filter by Role/Location	9
Managing Roles	10
Manage Account (Core Roles)	10
Add or Remove Roles	10
Changing Locations	10
Accessing Support Documents	10
Other changes to your user profile	10
Request your profile to be inactivated	10
Poles in the Shield Described	11















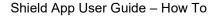






### Registration & Sign In

Introduction	The Shield App is accessible from multiple devices in either a Web adownloadable App for Apple iOS or Android.	App (Browser Access) or a			
	You only need to register once, and this registration holds across all	I forms of the Application.			
	KiwiRail, Transdev and AOR staff have a specific login path that has been requested by their technology teams to minimize on-gong login requirements. As such they have a button to facilitate this. Other partner specific buttons as well as Social Account options are likely to be added as this solution develops.				
	Note: KiwiRail, Transdev and AOR staff must use their specific Sign credentials will not work in the standard Sign in Fields.	n in Links, their company			
Mobile Device Initial Connection	A good connection is essential for the initial download of all content. 4/5G. This applies to any new device you sign in with. Subsequent only small amounts of data for additions, changes and Alerts. Even initial download can take 30 minutes or more. During this time not a searching and display will be SLOW. Best to leave the device down syncing. (The iOS spin image stops, or Android Count has gone aways	connections are not critical as on a good connection the all content will be available and nloading until stopped			
Browser Types & OS versions	The browser based web app has been tested on the 3 most commo Safari. It is expected to work fine on others. The mobile App require Android V8 to 14.				
Apple & Android Download	The Shield App is available free on Apple App Store or Google Play. Search for "KR Shield" (You may need to scroll down)  Available on the App Store  App Store  Get IT ON Google Play	KR Shield H&S in the rail corridor			
	Apple Link: <a href="https://apps.apple.com/nz/app/kr-shield/id6474792172">https://apps.apple.com/nz/app/kr-shield/id6474792172</a> Android Link: <a href="https://play.google.com/store/apps/details?id=nz.co.kir/">https://play.google.com/store/apps/details?id=nz.co.kir/</a>	wirail.rules			
Web Link	https://shield.kiwirail.co.nz				
Sign Up	KIWIRAIL, AOR AND TRANSDEV STAFF	Forgot your password?			
	Must use: "Sign in with your organisation account" buttons.	Sign in  Don't have an account? Sign up now (All other users)			
	Note: You are likely to be asked to enter your standard business credentials.	Sign in with your organisation account Sign in with KiwiRail			
	ALL OTHER USERS Click Sign up now	Sign in with Transdev  Sign in with AucklandOneRail			
Verification	<b>Step1:</b> If not already pre-populated, enter your email address and click <b>Send verification code</b> .	< Cancel			
	This will send a code to your email address.  Note: This may take up to 2 minutes	User Details			
	Enter the code that has been emailed and click <i>Verify code</i>	Steve.Hurley@kiwirail.co.nz			
	Note: If you have not recived the code within a few minutes, check/fix your email address and click <b>Send new code</b>	Send verification code			
	Once verified you can now complete the rest of the form.				

























#### **Roles**

You can tick as many roles as are applicable. A role is neither a Job Title or a Position description, but more an indicator of a functional Position.

**Roles Described:** Review the Roles Described section at the end of this Guide or talk to your manager. <u>LINK</u>

The listed roles use KiwiRail naming so choose those you think apply.

The selected Roles affect what is highlighted in the App and associated to the filter button not what you have access to. You can also select additional roles from inside the app itself.

**Note:** Selecting incorrect roles will highlight wrong content and too many can create too much noise.

Step2: Once form compleeted, Click Continue



#### Sign In

### KIWIRAIL, AOR AND TRANSDEV STAFF

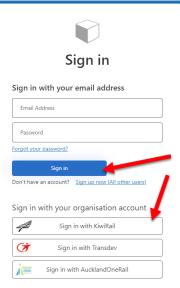
Must use:

"Sign in with your organisation account" buttons.

Note: You may be asked to enter your standard business credentials at the next step.

#### **ALL OTHER USERS**

Sign in with email and password you set up during the registration process. Enter your Registered Email and password and click the *Sign in* button.



















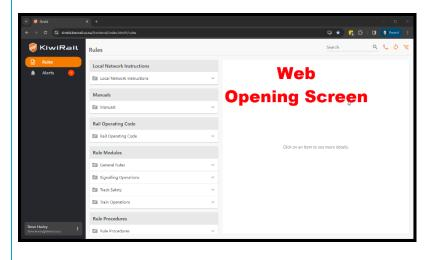






### **Navigation and application Icons & Elements**

Web App versus Mobile App Navigation in Mobile App and Web App is different. This is mainly when accessing each area of the app. Once you are in Alerts or Rules or Team they are similar. For the purposes of this guide, we have mainly used screen shots from the Web app, however where there is a significant difference, we will show both. Web with a Black Border and Mobile with a Green Border.





#### Apple iOS Versus Android

There are subtle differences between these two systems. Mainly colour background and the 3 dots Icon for syncing and turning on and off audio. These are horizontal on Apple iOS and Vertical on Android.





#### **Teams**

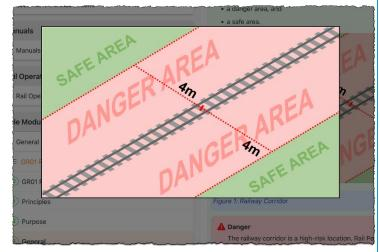
This Menu option shows only if you are a team leader. This is where a Manager/Team leader will access their team to see if they have acknowledged an Alert or have sent a message. A separate User Guide is available that fully details this area of the App. What is available in the Web App also differs from what is available in the mobile app.



### Zoom Enlarge Images

Images can bee enlarged by tapping/clicking on them. This will either show a zoomed in image on top of the page or take image to ull screen in the mobile app.

Click **X** or off the image to go back.



#### Text to Audio

Most text can be read to you rather than read. To get device to read details out loud, mouse over section and Tap or Click the *Music Icon*. If you cannot see the Icon, just Tap section and it will Play (iOS devices)

New Content Added to Shield Dev and UAT

Emergency Procedures Manual
The Emergency Procedures Manual has been added to the Dev and Shield-UAT.
This can be found under the Manuals folder heading.

Notes

Motion Manuals folder heading.

Note: Download Audio Data must be turned on under your profile for this to work























Screen Icons & Elements

Most screen Icons & Elements are used in both Web and Mobile App – With some differences (SD)

Icon/Element	Description	Web/Mobile
الم	Emergency contact details, and emergency procedures	Both
φ	Sync – use to reload files if the computer has been offline for more than a week	Web
or	Use to: -Sync updates when you have been offline -Turn off download audio files - Logout	Mob
Q Units, Rules, Procedures, LNI & M	Keyword search bar – shows the results as you type. Refine keyword for more accurate search results	SD
KiwiRail €  E Rules  Alert History  Late Teams	Menu bar	Web
Alert History	Shows the history of all alerts acknowledged by the logged in user.	SD
FILTER	Add role(s) and location(s) to filter	
¥	Filter Toggle (by role) – for the webapp this is turned off by default. (shows all rules) When selected, it will show the rules only relevant to the active roles	Both
Manage Account 🖸	Manage Account – Takes you to where you can manage account including Roles and Locations.  Note: Must have data connection	Both
Support Documents Glossary Manuals	Supporting documents such as Local Network Instructions can be accessed here.	SD
• •	Use to listen to the selected rules.	Android Only























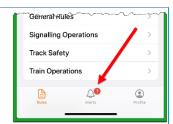
### **Managing Alerts**

Alerts will display on screen and remain visible in list till you acknowledge you have read and understood. Alerts are a notification that something has changed in this case to a Rule or how a rule is applied. Because many Alerts are safety critical you are asked to acknowledge you have read and understood the Alert.

### Alerts at a glance

Alerts show as a number against Alerts in either Web or Mobile Apps. Click the Alert to display list.

They will always display the Effective Date. This is the date that the Alert details start to take effect. It may be in the future.





### Accessing the details

Tap or click on the Alert to see the details.



#### Mark as Understood

If you understand, mark as understood by tapping or clicking "Mark as Understood"

This will remove the Alert from the list.



# Ask for more info and refer to Manager

If you need more info or to make a comment, tap or click *Make a Comment* speech bubble.

Add comment and Tap/Click Submit

















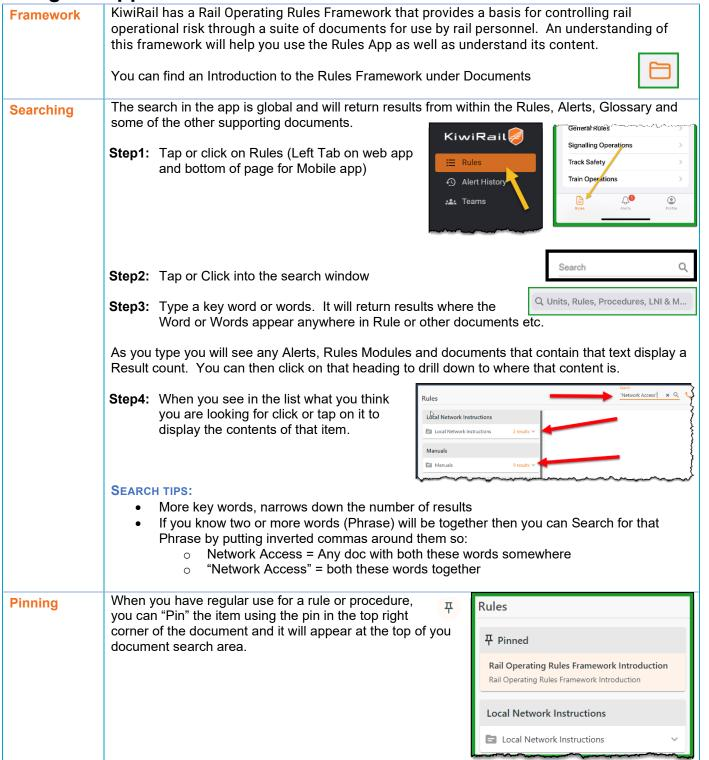








### Using the app to find and review Rules

















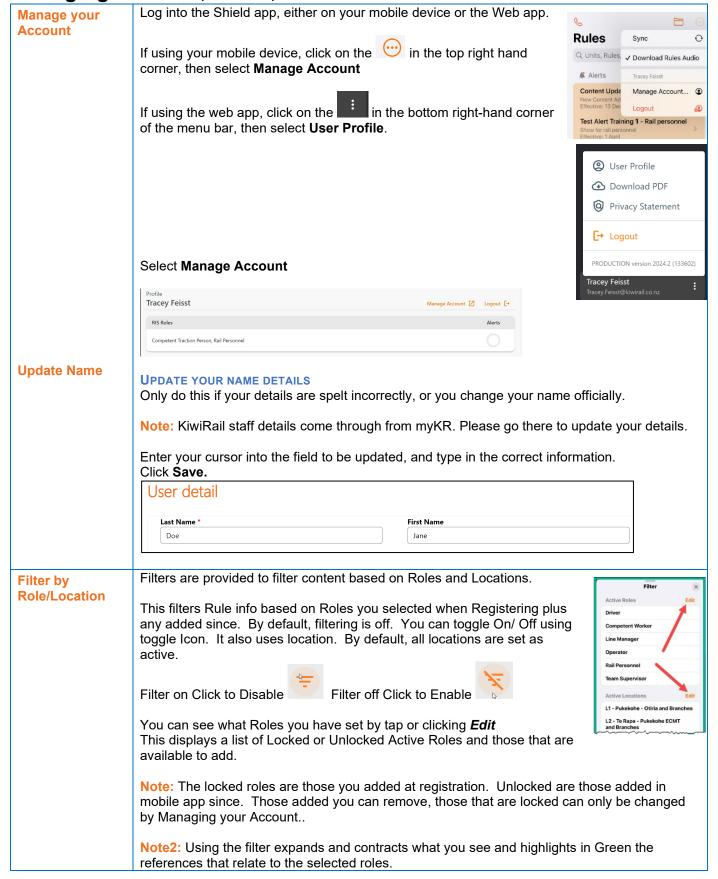








### Managing Account, Roles, and Locations

























#### IN MOBILE APP Managing Roles can be added on the mobile app as unlocked temporary selections. These do not affect **Roles** your Core locked roles that you set when you registered. To change these unlocked roles: Step1: Tap *Profile* (At bottom of screen) Step2: Tap Roles Step3: Tap Edit Step4: Tick or Untick roles as require. The changes are automatically saved and will be used for future filtering. Manage Account The web app will open the Rules Identity system direct so no temporary roles. (Core Roles) Step1: Click 3 Dots along side your name at the bottom of the page Step2: Click User Profile Step3: Click Manage Account Step4: Add or remove roles as required. IN MOBILE APP Step1: Tap Profile (At bottom of screen) Step2: Tap Manage Account Note: This opens the Rules Identity System on-line, so you need to be connected to either Wi-Fi or have a data connection like 4G. Step3: Add or remove roles as required (These become Core Locked Roles) Add or Remove **Roles** Competent Traction Person Rail Personnel To remove a role, click on the at the right of the row the role appears on. Name ↑ Click Remove role. Competent Traction Person Click Save. Rail Personnel Remove role This is accessible inside the App under your Profile and Roles. Changing Access as per instructions for Managing roles In Mobile App above. Locations Click the location to immediately add or remove. In web app these are listed in sections lower down the home page. **Accessing** In mobile app these can be accessed by tapping the Folder Icon. Support **Documents** Note: Some documents while searchable are not displayed on some mobile devices. This has been fixed in next release. To make any other changes to your user profile, contact your Org Manager or the Shield admin Other team at KiwiRail (shield@kiwirail.co.nz). changes to your user profile If you are leaving an organisation and want to proactively ensure your role is deactivated or Request your deleted from Shield, contact your Org Manager or the Shield admin team at KiwiRail profile to be (shield@kiwirail.co.nz). inactivated























### Roles in the Shield Described.

Role Title	Role Description	Job Title	Relevant LTOs
Area Infrastructure Manager	Person authorised to manage track, structures, and infrastructure maintenance matters for a specified area.	Regional Infrastructure Manager STTE Manager	-
Addressee	Any person qualified and authorised to receive written track protection instructions from the Train Controller or Signaller.	Locomotive Engineer Operator Ganger Rail Protection Officer MTMV Operator Track Vehicle Operator Track Group Track Inspector	A AS P AC A1 P2 AF B RPO - All AP BM TPBM AP2 I1 902
Competent Traction Person	A Traction person who is deemed competent by Traction Engineering to carry out work on the KiwiRail Traction system. It is usually a Traction Electrician or Traction Line mechanic who can isolate the Overhead Line Equipment and issue a Permit To Work.	Traction Line Mechanic Traction Operations Supervisor Traction and Systems Controller Electrical Safety Observer Traction Electrician Rail Bonder Traction Protection Manager Traction Isolation Supervisor	EAA
Competent Worker	A worker who is qualified and certified as competent to carry out the relevant task	Driver Locomotive Engineer Manager/Supervisor Operator Protection Planner Rail Protection Officer Rolling Stock Representative Signaller Train Controller	Any LTO holder
Driver	A qualified person authorised to operate Hi-Rail vehicles	Ganger Rail Protection Officer Site Protector	I1 RPO-H TPBM





















Role Title	Role Description	Job Title	Rel	evant LTOs	
Ganger	A Track Maintenance Representative who is responsible for leading, supervising and efficient operation of a workgroup, to achieve track maintenance, repair and renewal work	Ganger Track Group Track Maintainer		-	
Ganger in Charge	Oversee operation of MTMV	Ganger Track Group Track Maintainer		-	
Guard	Historical reference for a person who is designated a Guard on Heritage trains who is responsible for the welfare and comfort of passengers, assists with emergency working on a passenger train and is in charge of any Ticket Collectors on the train. See also Train Manager	Train Manager Guard Train Attendant	AF AS	E1T U	U2 U4
Hand Signaller	Rail Personnel who is appointed to hand signal trains in place of fixed signals	Rail Operator Rail Protection Officer Operator Train Manager	A AC AF AM AP AP2 AS	A1 B BM E1 E1P E1T F	F1 G G1 I1 TPBM 902
Line Manager	A person with direct managerial responsibility for a particular employee and their work.	Terminal Manager Depot Manager Operations Manager		-	
Locomotive Engineer	Rail personnel qualified by examination and certified to drive and be in charge of a locomotive. See also <i>Operator</i> .	Locomotive Engineer	A AP	AP2 AS	A1
Manager / Supervisor	Person responsible for overseeing or supervising rail personnel for a particular shift, activity or area. May also be a <i>Line Manager</i> .	Network Control Manager Occupational Competency Manager Terminal Manager Depot Manager Operations Manager Linehaul Manager Supervisor		-	























Role Title	Role Description	Job Title	Relevant LTOs
Mobile Plant Controller	The competent worker responsible for controlling Mobile Plant within a worksite	Ganger Field Production Managers Mobile Plant Operator Rail Protection Officer Site Protector	I1 RPO - All TPBM 902
Mobile Plant Operator	Competent worker responsible for operating Mobile Plant machines such as (but not limited to): diggers, rollers, loaders, cranes, excavators, drilling rigs, elevated work platforms, concrete pumps and trucks.	MTMV Operator HRV Driver Ganger Track Maintainer Track Group	I1 TPBM RPO - HRV
MTMV Operator	Competent worker responsible for operating Mobile Track Maintenance Vehicles/machines such as (but not limited to): Tampers, Regulators, Track Stabilisers, Ballast Cleaner, Low Loaders, Track Evaluation Car, Track Undercutter, Self-Propelled Cranes.	MTMV Operator	I1 TPBM
Network Control Manager	The Network Controller's (KiwiRail's) manager responsible for making operating and safe working decisions relating to the control of trains and access to the rail network.	Network Control Manager Train Controller	Н
Observer (ESO/RSO)	A competent worker appointed to protect another person or group that is occupying the track	Rail Protection Officer Site Protector Traction Line Mechanic Traction Operations Supervisor Electrical Safety Observer Traction Electrician Track Maintainer Traction Isolation Supervisor	ITD M P2 L M2 RPO - All L1 EAA 902
Officer in Charge	The designated person who is in charge for the time being of the station, siding or other place	Locomotive Engineer Driver Operator Team Leader (Freight Ops) Train Manager Remote Control Operator	A A1 AF B E1T AM BM F AP E G AP2 E1 G1 AS E1P
Operations Support Representative	The person responsible for arranging repairs to railway infrastructure faults.	Operations Support Specialist	-























Role Title	Role Description	Job Title	Re	elevant LTOs	
Operator	The Locomotive Engineer, or other personnel authorised to operate a motive power unit or Mobile Track Maintenance Vehicle (MTMV), who is in charge of the train or machine group. This meaning is specific to the Rail Operating Rules and associated documents; not to be confused with National Rail System Standards (NRSS) or Railways Act 2005	Depot Locomotive Operator Locomotive Engineer Operator MTMV Operator Remote Control Operator Servicing Assistant Team Leader	A AD AM AP	AP2 AS A1 B	I1 TPBM V
Permit Issuer	The competent worker authorised to issue Site Safety Permits	Team Leader Manager		RPO-Y	
Person in Charge	The designated person who is in charge for the time being of an activity, task or location who is not otherwise an Officer in Charge.	Manager Supervisor Team Leader Ganger Track Maintainer Field Production Manager		-	
Person Responsible for Movements	A competent worker who is responsible for the movement of rail vehicles within their designated area of control.	Rail Operator Locomotive Engineer Operator Remote Control Operator MTMV Operator Team Leader	A AC AD AM AP AP2	AS A1 B BM F F1	G G1 I1 RPO - All TPBM V 902
Pilot	A qualified person who ensures the safe movement of a rail vehicle by guiding the Operator	Locomotive Engineer Operator Rail Operator Remote Control Operator Site Protector Team Leader (Freight Ops) Train Manager	A AC AF AM AP AP2 AS	A1 B BM E1 E1P E1T F	F1 G G1 I1 TPBM 902
Points Operator	A competent worker authorised to manually operate motor points	Locomotive Engineer Operator Rail Operator Remote Control Operator Signal Maintainer Signals Technician		-	





















Role Title	Role Description	Job Title	Relevant LTOs	
Protection Planner	A role which reviews requests for track occupations to ensure that the optimum and least disruptive protection method is applied. The person performing this role may possess a different job title than Protection Planner	Protection Advisor Protection Team Leader Protection Manager Protection Planner	RPO - All 902	
Rail Incident Controller	A competent person appointed, or performing, as designated by the Access Provider / Operator the duties of the Rail Incident Controller (RIC) at the site of an incident. Rail Incident Controllers are in charge of all rail personnel on site.	Occupational Competency Manager Terminal Manager Depot Manager Operations Manager Linehaul Manager Supervisor Investigator	-	
Rail Operator	A qualified person who assists the Locomotive Engineer/Remote Control Operator with the movement and general working of the train	Locomotive Engineer Operator Rail Operator Team Leader	A AP2 BM AC AS F AF A1 G AP B G1	
Rail Personnel	Employees, agents, contractors or voluntary individuals engaged for the purposes of carrying out rail activities	Default Role All Job Titles	-	
Rail Protection Officer	The person with overall responsibility for providing rail protection for the Protected Work Area (PWA)	Assistant Rail Protection Officers Ganger Site Protector Rail Protection Officer	RPO - All 902	
Receiver	The person who is the recipient of radio communication for the purpose of receiving information or instructions from another person (sender).	Locomotive Engineer Operator Rail Operator Team Leader Remote Control Operator HRV Driver Rail Protection Officer Site Protector MTMV Operator Train Controller Signal Box Controller	Trained in KiwiRail Radio Communication protocols	





















Role Title	Role Description	Job Title	Relevant LTOs
Rolling Stock Representative	A competent worker authorised to carry out tasks on rail vehicles	Mechanical Engineer Team Leader (Mechanical/Fleet) Service Person Service Manager (Mechanical/Fleet)	AD AM
Sender	The person initiating radio communication for the purpose of transmitting information or an instruction to another person (receiver).	Locomotive Engineer Operator Rail Operator Team Leader Remote Control Operator HRV Driver Rail Protection Officer Site Protector MTMV Operator Train Controller Signal Box Controller	Trained in KiwiRail Radio Communication protocols
Signaller	The person who directly controls signals at an Interlocked Station, who may also be the Train Controller	Signal Box Controller	H R
Signals Maintenance Representative	A competent worker authorised to carry out tasks on signalling and telecommunications equipment	Signals Technician Signals Maintainer Telecommunications Technician Traction Electrician Signals Line Mechanic Electrical Inspector	-
Site Protector	The Site Protector is responsible for all personnel and equipment within their work site and reports to the RPO	Site Protector Rail Protection Officer Assistant RPO	RPO - All 902
Team Leader	A competent and duly designated worker responsible for an individual or group of individuals.	Locomotive Engineer Operator Rail Operator Team Leader Terminal Supervisor	E E1T F1 E1 F G





















Role Title	Role Description	Job Title	R	elevant LTOs	
Terminal Supervisor	A competent and duly designated worker responsible for an individual or group of individuals at a Terminal, often the <i>Team Leader</i> on duty.	Rail Operator Team Leader	E E1	E1T F	F1 G
Track Maintenance Representative	A competent worker authorised to carry out tasks on the railway track and supporting infrastructure	Ganger Track Group Field Production Manager MTMV Operator HRV Driver		I1 ITD RPO - HRV TPBM	
Track Vehicle Operator	A competent worker duly authorised to operate a Track Vehicle	MTMV Operator HRV Driver Ganger		I1 RPO - HRV TPBM	
Train Controller	The person who controls the movement of all trains and authorisation of maintenance occupancies within a specific area on the Controlled Network.	Train Controller Network Control Manager		н	
Train Crew	The Locomotive Engineer or Operator, Rail Operator, Train Manager, Passenger Operator and other Rail Personnel provided to assist with running of the train under the direction of the Locomotive Engineer or Operator	Locomotive Engineer Remote Control Operator Operator Rail Operator Train Manager Onboard Service Manager Train Attendant Customer Service Host Maître' d Passenger Operator	A AC AF AP AP2	AS A1 B BM U1	U2 U3 U4 V
Train Crew Manager	The person who manages the Train Crew.	Customer and Crew Manager		-	
Train Manager	A person designated as Train Manager who is responsible for the welfare and comfort of passengers, assists with emergency working on a passenger train and is in charge of any Ticket Collectors on the train. See also Guard	Train Manager Guard Onboard Service Manager	AC U1	U2 U3	U4
Work Supervisor	The person responsible for managing the activities within a Work Site including the occupational health and safety of personnel.	Ganger Rail Protection Officer Site Protector Team Leader		RPO - All 902	



















